

~
00
E

elGreco M: 773-230-0002 Lic#: 475.145724 christina.delgreco@cbexchange.com https://thedelgrecoteam.com Subdivision: Roscoe Village Price Range: \$0 -\$999,999,999 Properties: Single Family, Townhome, Condominium

Overview

The overview below shows real estate activity from January 2024 to February 2024. You will see data comparisons between February and the previous month, the last three months and February 2023.

Overview	Monthly Trends						
	YTD Avg.	February	January	Nov Jan.	Feb. 2023		
New Listings	2	1	—	\uparrow	\checkmark		
Average Sales Price per Square Foot	0	0	—	\checkmark	\checkmark		
Average Days on Market	0	0	—	\checkmark	\checkmark		
Number of Properties for Sale	4	2	-	\uparrow	\checkmark		
Average List Price	\$1,512,000	\$1,512,000	—	\checkmark	1		
Median List Price	\$1,512,000	\$1,512,000	—	\checkmark	1		
Average Sales Price	\$0	\$0	—	\checkmark	\checkmark		
Median Sales Price	\$0	\$0	—	\checkmark	\checkmark		
Sales Price / List Price Ratio	0%	0%	—	\checkmark	\checkmark		
Number of Properties Sold	0	0	-	\checkmark	\checkmark		
Month's Supply of Inventory	0	0	-	\checkmark	\checkmark		
Absorption Rate	0	0	_	\checkmark	\checkmark		

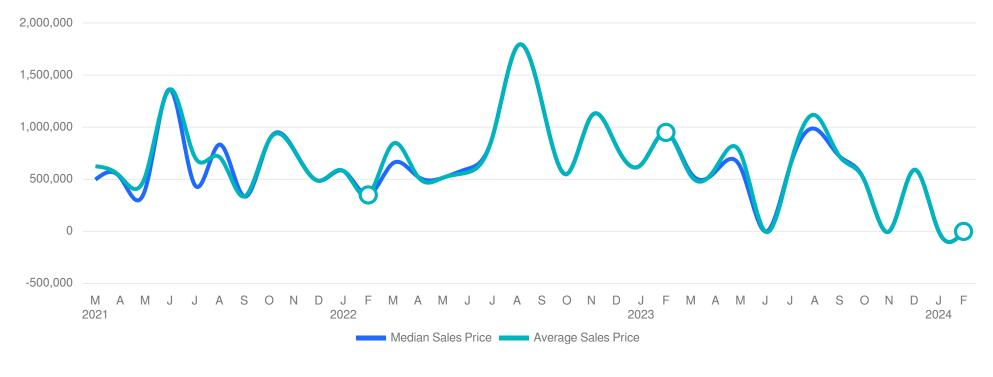




IGreco M: 773-230-0002 Lic#: 475.145724 christina.delgreco@cbexchange.com https://thedelgrecoteam.com Subdivision: Roscoe Village Price Range: \$0 -\$999,999,999 Properties: Single Family, Townhome. Condominium

Average & Median Sales Price

The median sales price in February 2024 was \$0, equal to the previous month and 0% lower than \$950,000 from February 2023. The February 2024 median sales price was at its lowest level compared to February 2023 and 2022. The average sales price in February 2024 was \$0, equal to the previous month and 0% lower than \$950,000 from February 2023. The February 2024 average sale price was at its lowest level compared to February 2024 average sale price was at its lowest level compared to February 2023. The February 2024 average sale price was at its lowest level compared to February 2023.







Broker

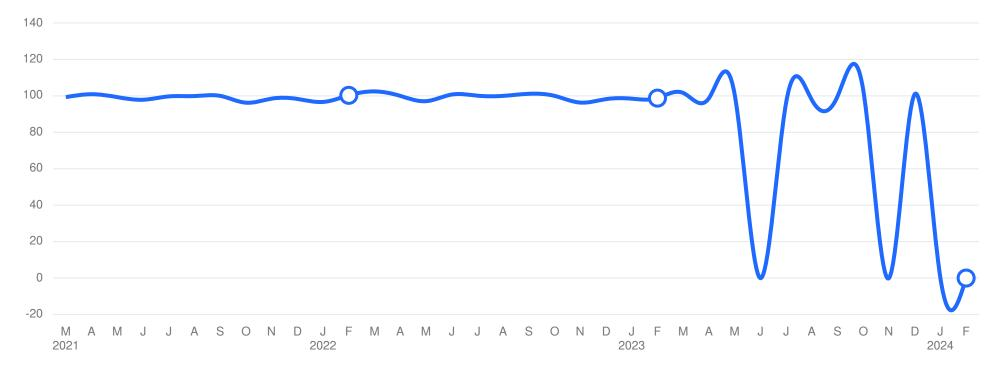
Christina DelGreco M: 773-230-0002

christina.delgreco@cbexchange.com Lic#: 475.145724 https://thedelgrecoteam.com

Subdivision: Roscoe Village Price Range: \$0 -\$999,999,999 Properties: Single Family, Townhome. Condominium

Sales Price / List Price Ratio

The sales price/list price ratio is the average sale price divided by the average list price for sold properties expressed as a percentage. If it is above 100%, homes are selling for more than the list price. If it is less than 100%, homes are selling for less than the list price. The February 2024 sales price/list price ratio was 0%, equal to the previous month and down from 98.77% from February 2023.



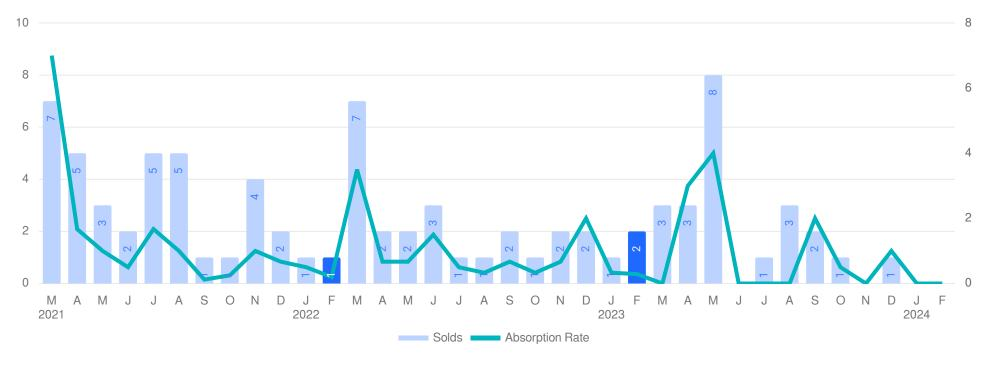




IGreco M: 773-230-0002 Lic#: 475.145724 christina.delgreco@cbexchange.com https://thedelgrecoteam.com Subdivision: Roscoe Village Price Range: \$0 -\$999,999,999 Properties: Single Family, Townhome, Condominium

Number of Properties Sold & Absorption Rate

The number of properties sold in February 2024 was 0, equal to the previous month and 0% lower than 2 from February 2023. The February 2024 sales were at its lowest level compared to February 2023 and 2022. Absorption rate is the avg number of sales per month divided by the total number of available properties.



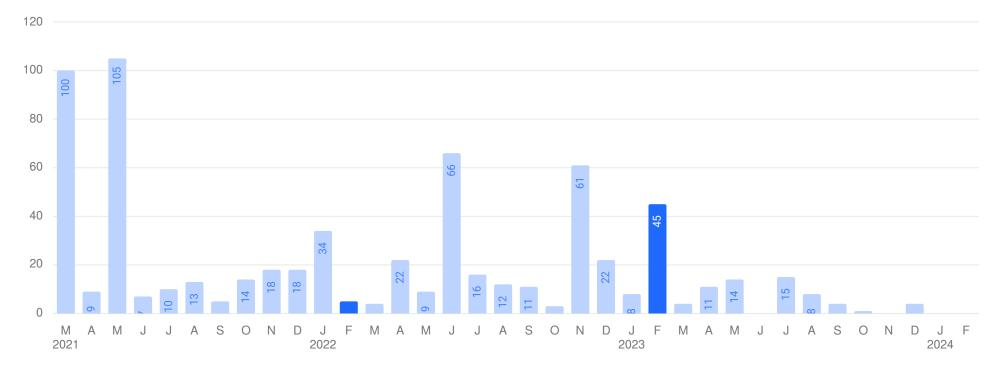




Greco M: 773-230-0002 Lic#: 475.145724 christina.delgreco@cbexchange.com https://thedelgrecoteam.com Subdivision: Roscoe Village Price Range: \$0 -\$999,999,999 Properties: Single Family, Townhome, Condominium

Average Days on Market

The average days on market (DOM) is the number of days a property is on the market before it sells. An upward trend in DOM tends to indicate a move towards a buyer's market, a downward trend tends to indicate a move towards seller's market. The DOM for February 2024 was 0 days, equal to the previous month and 0% lower than 45 days from February 2023. The February 2024 DOM was at its lowest level compared with February 2023 and 2022.



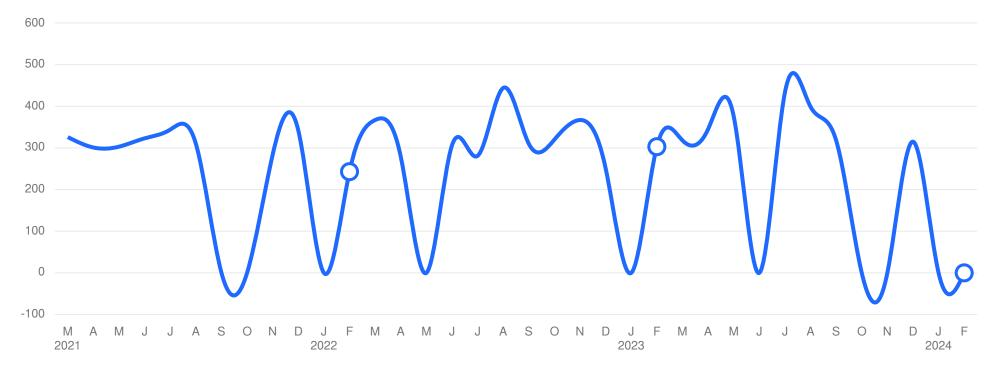




elGreco M: 773-230-0002 Lic#: 475.145724 christina.delgreco@cbexchange.com https://thedelgrecoteam.com Subdivision: Roscoe Village Price Range: \$0 -\$999,999,999 Properties: Single Family, Townhome, Condominium

Average Sales Price per Square Foot

The average sales price per square foot is a more normalized indicator for the direction of property value. The sales price per square foot in February 2024 was \$0, equal to the previous month and 0% lower than \$303 from February 2023.







Greco M: 773-230-0002 Lic#: 475.145724 christina.delgreco@cbexchange.com https://thedelgrecoteam.com Subdivision: Roscoe Village Price Range: \$0 -\$999,999,999 Properties: Single Family, Townhome, Condominium

Inventory & MSI

The number of properties for sale in February 2024 was 2, equal to the previous month and -71.43% lower than 7 from February 2023. The February 2024 inventory was at its lowest level compared with February 2023 and 2022. A comparatively lower MSI is more beneficial for sellers while a higher MSI is better for buyers. The February 2024 MSI of 0 months was at its lowest level compared with February 2023 and 2022.







IGreco M: 773-230-0002 Lic#: 475.145724

christina.delgreco@cbexchange.com https://thedelgrecoteam.com Subdivision: Roscoe Village Price Range: \$0 -\$999,999,999 Properties: Single Family, Townhome, Condominium

New Listings

The number of new listings in February 2024 was 1, equal to the previous month and -85.71% lower than 7 from February 2023. The February 2024 listings were at its lowest level compared to February 2023 and 2022.

